Version 4.0 December 2023

SUPALINE

Premium decorative wall and ceiling feature panel system

Graceful curve effects • 3D versions available • Easily conceal access points



SUPAWOOD.COM.AU



reasons designers choose Supaline

Supaline is ideal for applications such as:

- > Feature walls or ceiling
- High traffic areas such as lobbies, receptions areas, atriums and passageways
- High activity area such as multi-purpose halls and sports centres
- Decorative panels for pillars or beams
- > Office partitions





Flexible Concave, convex and S-curves are all possible.



Easy Simple to specify with shop drawing service if required.



Robust Excellent durability and low maintenance.



Access Ideal for concealing service access in ceilings and walls.



Fast A panel system for quick on-site installation.



Attractive Huge range of beautiful finishes.



Effects Add grooved and routed effects for unique patterns.



3D Framing for 3D shapes also supported.





▲ SUPAVENEER panels form a faceted wall in a uni lecture theatre.



 SUPAVENEER Hoop Pine curved panels under the exterior eaves of a multipurpose school hall.

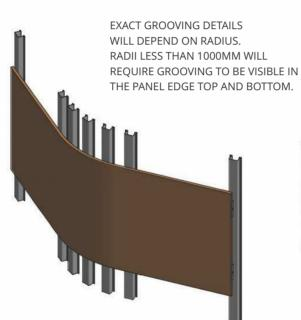
 SUPACOLOUR panels form a durable and attractive entry to a city building with extra wide joints and matching backing strips. SUPALINE grooved in 4 different spacings in durable SUPAFINISH Hoop Pine limed in a circulation area.

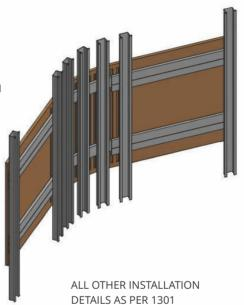




The easiest way to put curves in any interior panel design

When designers want graceful and sophisticated curved effects they turn to Supaline. This unique, decorative panel system lets you quickly, easily and affordably create smooth concave and convex designs or even S-curves — without ever worrying about unsightly bulges.



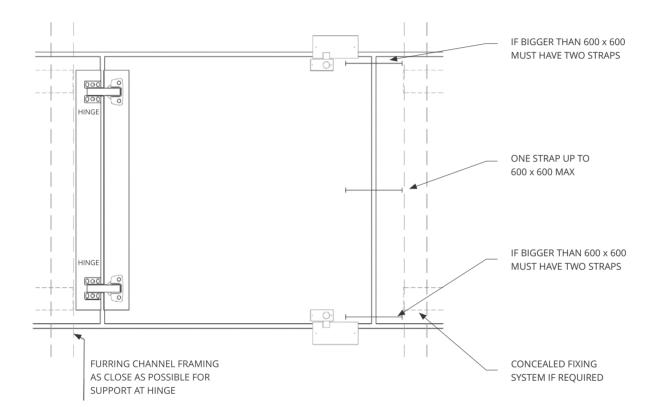







Access panels

- Always include as part of the design process. Far more difficult to 'retro fit'.
- > Fully integrated access panels. Complete kit which includes concealed latch, hinges, escutcheon.





Supaveneer natural timber finishes

There's nothing quite like natural timber veneers to create warmth, depth and aesthetic interest. But they also have a complex personality, capable of dramatic variations between batches.

Supawood can not only guide you through the potential pitfalls, our expertise can help identify correctly toned venner options that are more economical than those veneer suppliers provide.

Highlights

- Native, imported or reconstituted natural timber venners
- > No on-site VOC's
- > Zero VOC emissions

SUP VENEER

Fire Group 2 panel options available.



If you can **imagine** it, it's possible with SUPALINE



- SUPAVENEER form a curved wall in the foyer of a school performing arts theatre.
- SUPAVENEER Anegre natural timber venner panels create warmth in the multi-award winning library building of a girls school.



 SUPAVENEER Hoop Pine offers a durable finish in the high traffic area of a university building. These panels were part of a project that won The Timber Development Association "Best Use of Decorative Veneers - National" and "Interior Fit-out-National" in 2009.



SUP TEXTURE (ST) Tactile Woodgrains & Finishes



Limewash



Blackbutt





Spotted Gum

Tactile and highly durable this film is available across the full range of panels, slats, beams and blades and available in fire retardant configurations.

We're so confident in Supatexture we're offering a unique 30-year no hassle warranty.



Tasmanian Oak

Laminates

Highlights

- Economical without compromising quality
- Extremely durable, impact resistant and easy to maintain
- Apply to panel edge for a seamless square join
- Timber veneer appearance without grain, shade and gloss variations
- > Zero VOC emissions

SUPAFINISH

(SF) Veneer & Coloured Laminates

Fire Group 1 and 2 options available.



Tasmanian Oak SF

Blackbutt SF

Spotted Gum SF

Virgin Walnut SF

White SF





SUPAFINISH Tasmanian Oak feature wall and balustrade in a school theatre.

St Marys Rugby Leagues Club



Macquarie Uni Grad Hall



Monte Sant' Angelo

~

SUPAFINISH Hoop Pine wall panels create a spectacular stepped effect on the side walls of the theatre of a performing arts centre.



Supacolour 2-pack solid colour

Supacolour is our premium finishing system for solid colours.

We use qualified French Polishers with an average of more than 20 years spraying experience so finished panels are silky smooth to the touch, blemish-free, and have incredibly consistent gloss and colour levels.

Highlights

- Choose any solid colour in any Australian paint selector range
- > 25 metallic finishes
- > Wide range of gloss levels
- > Resists abrasion, graffiti and dents
- > Easy-maintenance. wipe-clean surface
- > Does not fade due to age or light
- > No on-site VOC's
- > Zero VOC emissions



If you can **imagine** it, it's possible with SUPALINE



 SUPACOLOUR panels in 3 shades of Red line one side of a passageway in a performing arts centre.




 SUPACOLOUR Satin White panels provide a durable entrance lobby to a commercial development while also reflecting light throughout the space.

 SUPACOLOUR Metalic Gold panels used to create the faceted ceiling of an airport's luxury retail mall. SUPACOLOUR panels form a Red curved pillar around the lift shaft in the foyer of a data centre.







It's not easy to make your project stand out and satisfy performance, compliance and budget needs. We customise our systems to your requirements.

DISCUSS YOUR PROJECT



SUPAWOOD HEAD OFFICE

Australasian Support & Manufacturing Aus: +61 1800 002 123 NZ: +64 (0) 9887 3234 info@supawood.com.au

SUPAWOOD UK

UK & EU Support & Manufacturing +44 (0) 3307 00 00 30 sales@supawood.com.uk

As adaptable as your imagination ...